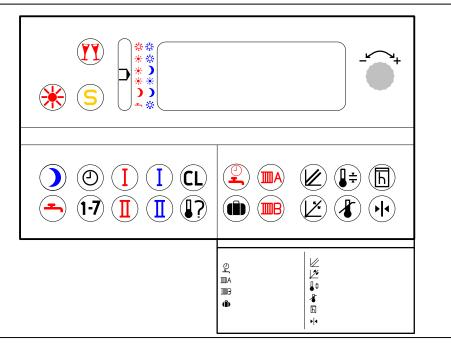
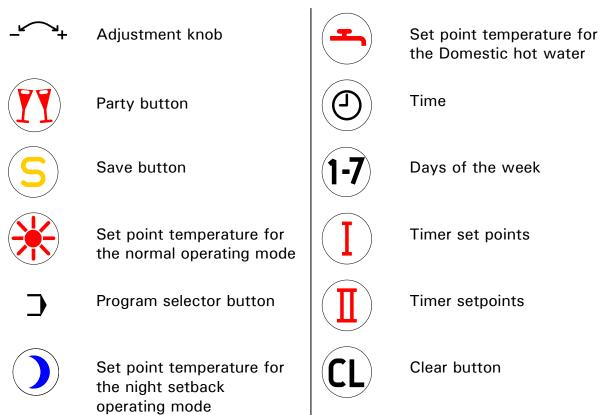
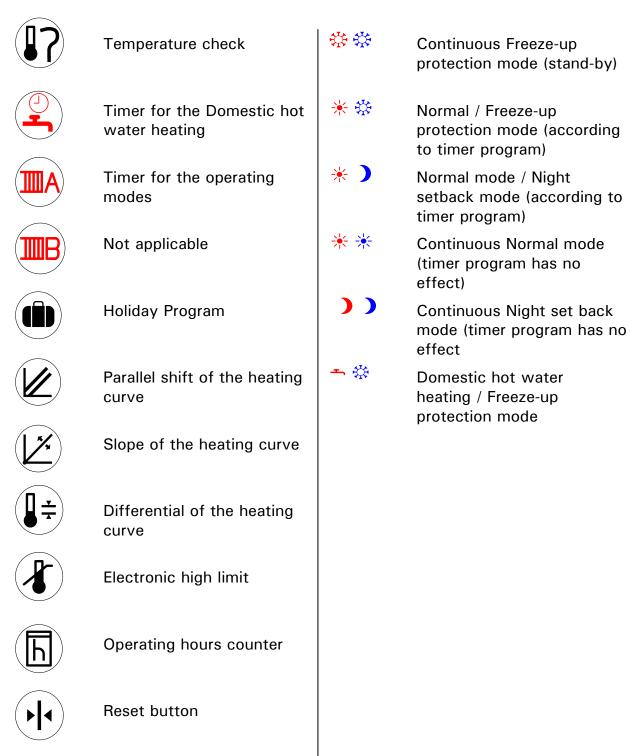
## The Dekamatik D Series User Interface



## **Operating Controls**



## **Operating Controls (cont'd)**



Quick Guide To Button Combinations		
Press and hold:	Next:	Result:
Red Blue	Х	Scan Code 1
Red Blue	х	Scan Code 2
Release when 1 appears in display		Coding Level 1
From coding level 1 press: Release when 2 appears in display		Coding Level 2
From coding level 1 or 2:	(turn)	Make changes to coding address value
		Relay Test
	(turn to select temp. sensor)	Displays Set point corresponding to temperature check